

## Steady-Seller of Genoray

Classic but Powerful

ZEN-2090

Genoray's Accumulated Technology

Stable and Durable



## Genoray makes the invisible visible

Genoray is the company committed to contribute to the happiness and healthy life of human being with our valuable light.



Driven by passion for X-Ray technology, Genoray stands up to the incessant challenges to lead a healthy life by committing to the improvement of our products.





## ZEN-7000

### Durable, Powerful I.I. C-Arm

- 15kW HFG
- Image Intensifier (9"/12")
- 135° wide orbital rotation
- DSA (Angiography, Road map, Post processing)

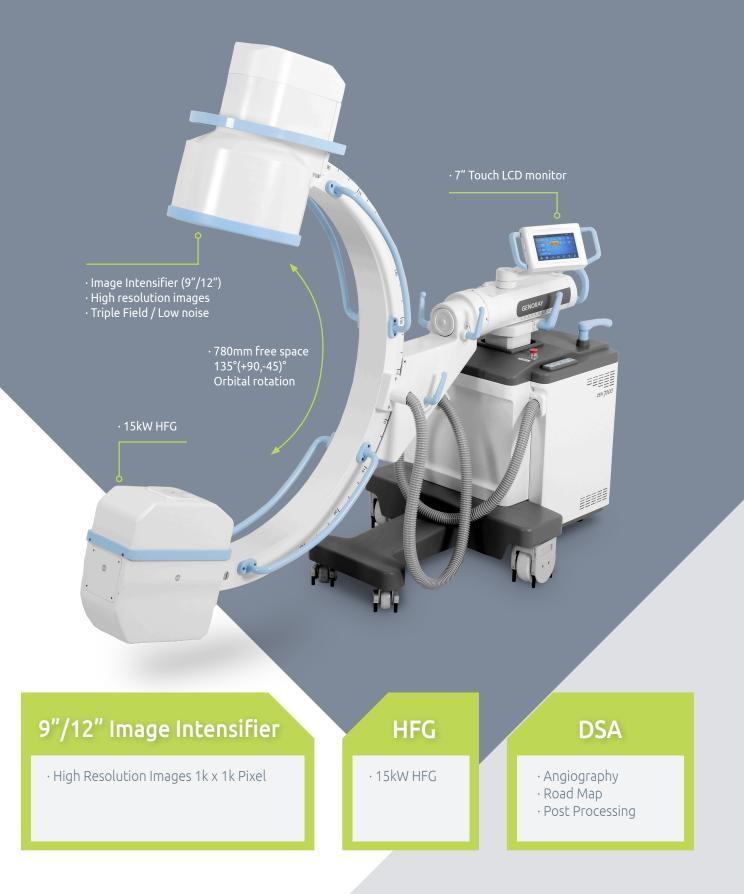
## ZEN-2090<sup>Turbo</sup>

## Compact, Efficient I.I. C-Arm

- 2.0kW HFG
- Image Intensifier (9")
- High-Level Fluoroscopy mode
- Compact / light-weight for easy movement

# ZEN-7000

ZEN-7000 offers various operations with high quality images with choices of 9"/12" Image Intensifier and 15kW HFG. It is an internationally steady selling powerful C-Arm from Genoray.







#### 135° Dynamic Orbital Rotation

Low Dose



#### Dual Foot Switch (Shot/Save)

00,

Waterproof Keyboard & Mouse

# ZEN-2090<sup>Turbo</sup>

ZEN-2090Turbo is the best standard C-Arm with high quality images for perfect diagnosis. Its compact and light-weight dimension makes it easy to use for any operations.



## "CARE FOR LIFE" Genoray makes the invisible visible



9" Image Intensifier



Membrane Buttons



Free space 770mm SID 960mm



DICOM 3.0 CD/DVD Burner USB Port



2.0 kW HFG

Light Weight

High Level Fluroscopy Mode







120° Dynamic Orbital Rotation

Low Dose



Waterproof Keyboard & Mouse

Wide LCD Monitor






ZEN-2090<sup>Turbo</sup> Monitor Cart





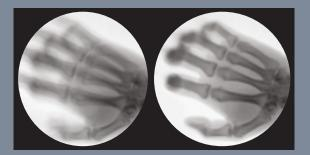
Classic but Powerful Genoray's Accumulated Technology Stable and Durable



## Image Processing

#### Motion Correction

This function detects the movement and reduces the after image during exposure.



Edge Enhancement

For user to get more accurate diagnosis result enhancing edge of image.



#### **Metal Correction**

To prevent over-dose radiation or low quality image casued by metal interruption on field of view.



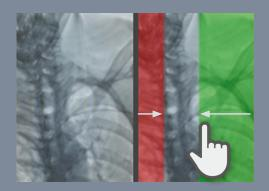
#### High Level Fluoroscopy (HLF) Mode

HLF (High Level Fluoroscopy) Mode enhanced image quality for optimized diagnosis. Supports variety of X-ray Pulse Mode. (15, 8, 4, 2, 1 Pulse per second)

## X-ray Dose Management

#### Virtual Collimator

The virtual collimator allows for the selection of your desired field of view, while reducing the amount of radiation exposure by limiting the X-Ray.



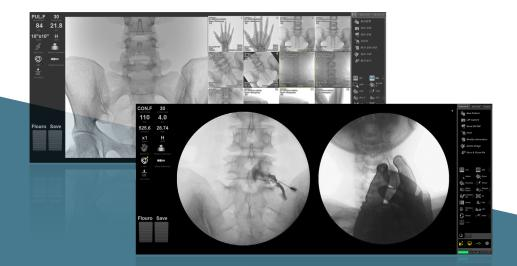
#### **Dose Structured Report**

Dose SR enables efficient radiology workflow, improves patient care, and enhances the radiology working conditions.

#### Auto Collimation

Prevention of unnecessary X-Ray exposure by focusing on the area of interest while automatically collimating the remaining areas.





## Powerful Software, ZENIS

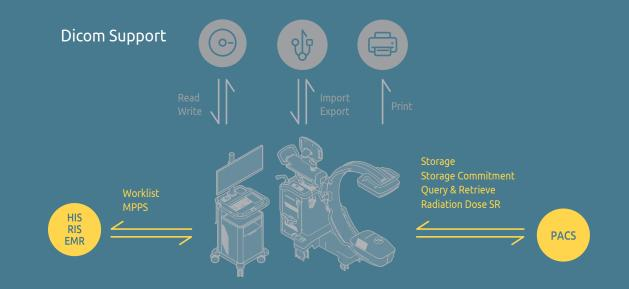
A total solution provides convenient environment for acquisition, storage, management, communication, and print out with user-centric interface. Diagnosis and confirm from recognizable simple icons / Convenience of database management

- Convenient diagnostic functions for easy patient / image management
- Accurate diagnostic tools
- Improve the efficiency of your hospital management • Perfect compatibility with all PACS
- A must have for a digitally equipped hospital
- Convenient communication and management for your customers

Image Management Invert, rotation, zoom In/out, magnifying glass and etc.

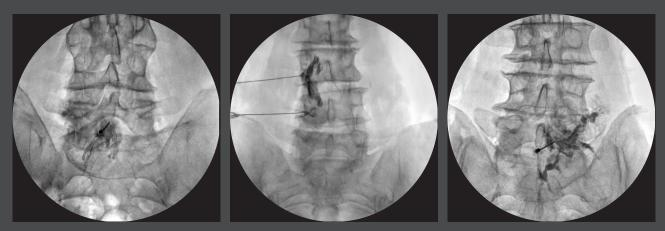
Recommended System Requirements for ZENIS Measurement & Annotation Measurement of length and angle Mark line, arrow, and characters

Database management In HIPAA Approved Format DICOM 3.0 Storage service, worklist service

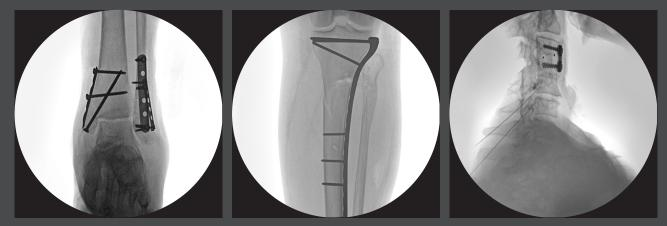


# **Clinical Data**

Providing excellent diagnostic images through accumulated experience



Pain Management Case



Orthopedics Case



Trauma Case





#### **GENORAY Co., Ltd.**

512, 560, Dunchon-daero, Jungwon-gu, Seongnam-si, Gyeonggi-do, 13230, Korea Tel. +82-31-5178-5500 Fax. +82-31-5178-5599 genoray@genoray.com www.genoray.com

Genoray America Inc. 147 E. Bristol Lane Orange, CA 92865 USA Tel. +1-855-436-6729 Fax. +1-714-786-8919 inquiry@genorayamerica.com www.genorayamerica.com

#### Genoray EU GmbH

Westhafenstr. 1 13353 Berlin, Germany Tel. +49-30-509-694-98 Fax. +49-30-530-198-08 info@genorayeurope.com

#### **Genoray Japan**

2F Ishibashi-Bldg, 1-4-15 Shinyokohama, Kouhoku-ku, Yokohama-city, kanagawa, 222-0033 Japan Tel. + 81-45-620-4971 Fax. +81-45-620-4972 Info@genorayjapan.co.jp www.genorayjapan.co.jp



\* This X-ray unit may be dangerous to patient and operator unless safe exposure factors and operating instructions are observed.

© GENORAY CO.,LTD. Ver. 2021-08

Comparable exterioi design to advanced global brand with high quality of made in Korea brand